

### Dear parents,

Involving a little fun is the best way to teach a child, so visit the following recreational places as it will help your child in gaining knowledge :-

- Zoo
- Market place
- Airport/Railway station
- Religious places
- Park
- · Historical places

Help your child to become independent by encouraging him/her to try the following activities:-

- Brushing teeth
- Taking bath
- Dressing up
- Buttoning/Unbuttoning
- Combing hair
- Zipping/Unzipping
- · Helping your mother

Involve yourself with your child and motivate him/her by following :-

- · Count with your child
- · Give your child a hug & say "I love you"
- · Praise your child
- · Talk to your child
- · Listen to music with your child

Hey kids have a happy, happening break !

- Go for a morning walk, talk about things you can see around.
- Play indoor games with your parents like ludo , carrom board etc.
- · Splash around and feel cool in the swimming pool.
- · Enjoy bedtime stories in English and Hindi.
- · Eat lots of fruits and salads to stay healthy.
- · Drink plenty of water.
- Learn to be self dependent. Try to make your own bed, learn to wear clothes yourself and make your school bag.
- Remember to converse in English throughout and use the magic words like (Excuse me, sorry, thank you and please)
- Share and care-look after your grandparents, parents, elders in the family and your younger brothers and sisters.

### <u>ENGLISH</u>

- 1. Do Cursive strokes till page no 40.
- Prepare lesson -1(How beautiful the world is!) and Lesson -2 (At the zoo) for unit test -1
- 3. Read chapter -3( The Prince and the moon).
- 4. Do this worksheet in your notebook.

Identify the nouns in the sentences. There may be more than one nouns in each sentence.


- 1. Roses are red.
- 2. There are monkeys in the zoo.
- 3. The boy has a pencil.
- 4. The king and queen are here.
- 5. My brother likes to play football.
- 6. Janet is going to school.
- 7. This is my bag.
- 8. My sister loves reading storybooks.

## <u>HINDI</u>

\*प्रतिदिन एक पृष्ठ सुलेख लिखें। \*मेरा घर (पांच वाक्य लिखें।) मेरा घर बनाए तथा रंग भरे। \*प्रतिदिन एक नैतिक कहानी पढ़िए तथा पठन कौशल का अभ्यास कीजिए।

\*पाठ्यपुस्तक से ''प्रार्थना" तथा ''रसोईघर" कविता याद कीजिए।

चित्रों को देखकर शब्द पूरा करो।

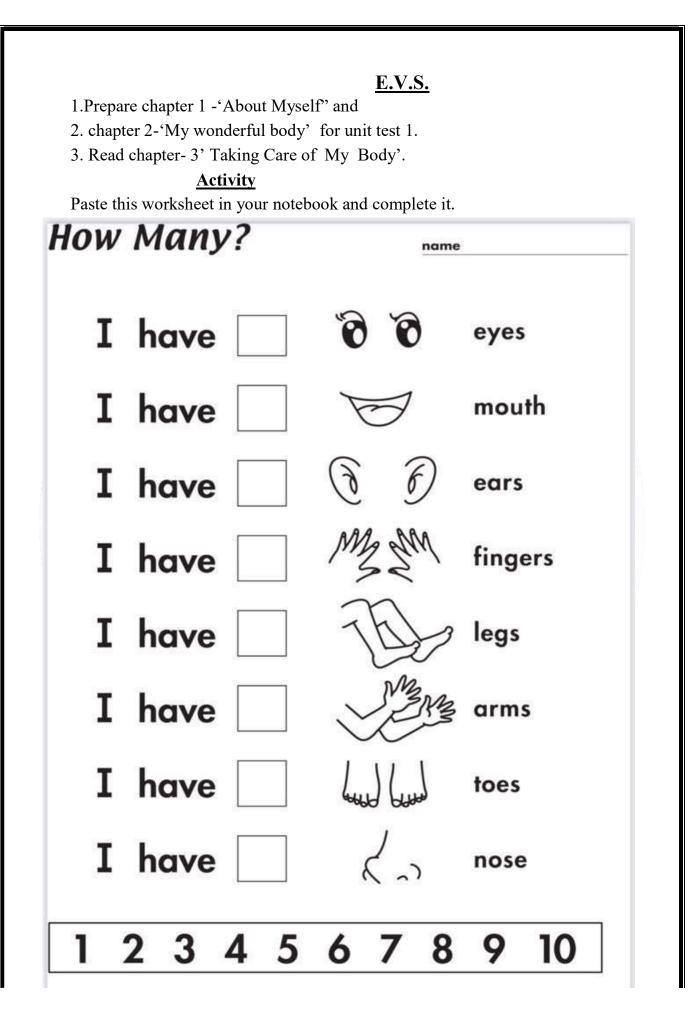


Activity: संज्ञा के पांच चित्र चिपकाइए। (On A4 sheet)

## **MATHEMATICS**

- 1. Learn tables from 2 to 5.
- 2. Learn number names from 1 to 20.
- 3. Prepare chapter 1: Pre- Number Concepts and chapter 2 :Playing With Numbers 0 to 20 for unit test 1.
- 4. Do the given worksheet in your notebook.

Before	After	Betw	/een
10	3	5	7
8	6	3	5
5	8	1	3
9	1	4	6
2	5	7	9
1	7	2	4
4	4	6	8
7	2	0	2




### **COMPUTER**

- 1.Prepare lesson -1 (Computer -A machine ) for unit test 1
- 2- Do this worksheet in your notebook.

# Natural or Man-Made

Directions: Look at the images or words below. Decide if each one is man-made or natural, then write "M" for man-made or "N" for natural in the blank space beside it.



Activity: Paste four parts of computer in A4 sheet.

#### **GENERAL KNOWLEDGE**

- 1. Prepare chapter 1 to 4 from textbook for unit test 1.
- 2. Prepare the general awareness work done in the notebook for unit test 1.
- 3. Activity

Visit any garden in your neighborhood park and collect any 6 flowers from there. Paste it in a scrapbook and write their names.

## **CURRENT AFFAIRS**

Any five big news that you heard during the month of May and June.

## ART AND CRAFT

1. Do page nos. 11,20 and 21 in the Art book.

2. Make a hat with the help of newspaper and decorate it craft paper.

### ACTIVITY

- 1. Do yoga and exercises daily.
- 2. Help your elders in the work.
- 3. Daily practice one page in English cursive handwriting book.
- 4. Daily practice one page Hindi handwriting.
- 5. Daily practice one page reading of English and Hindi.